

Webstore Guide

Southern Cross Educational Enterprises

Terms of Use

Southern Cross Educational Enterprises Ltd. offers this guide as a resource to assist DE, home school families, schools and education providers using our Web Store for ordering.

Permission is granted to download, and print the document. This document may be distributed via an email containing a link to the document on the SCEE website and link to the SCEE website where the document can be downloaded.

However, other than mentioned above, you may not distribute, republish, display, post electronically or mechanically, transmit, record, in any manner mirror, or reproduce versions beyond this purpose without the prior written permission Southern Cross Educational Enterprises.

Copyright

The information contained in this document including all images, illustrations, designs, writings and other materials that appear herein are copyrights, trademarks, trade dress or other intellectual property owned, controlled, or licensed (all of which, collectively, are herein referred to as the "Contents") by Southern Cross Educational Enterprises or are the property of their respective owners.

Document Version: 0.53 File location P:\webstore\Manual\Webstore User Guide A.docx

Webstore User Guide

Contents

Overview of this guide	4
Introduction	4
Product Codes	4
Step by Step	6
Accessing the SCEE Webstore	.6
Webstore page	
Login	.7
Web order page	
Your Account	8
How to Order	10
Products By Levels	11
Levels are broken into subjects	
Start Ordering	13
View Cart	14
The Shipping Screen	15
Billing Screen	16
Review screen	17

OVERVIEW OF THIS GUIDE

INTRODUCTION

Southern Cross Educational Enterprises Ltd. is pleased to invite you to use our new webstore. We have tried to design the store to make it as usable as we can for both Schools and Home School / Home Education families.

Please take a moment to read through this guide, we believe it will help you get the most out of our store.

PRODUCT CODES

One major change for users of this webstore will be the use of product codes. Generally when using our order forms or ordering by email, you indicate the subject and the PACE no. When our data entry staff enters your order they convert that information into the product codes. The product codes have always been there. The PACEs have a product code printed on the back. Knowing a little about the product codes will assist you in using the webstore.

The product code for PACEs is generally a six digit code; sometimes with letters or it could be all letters. To help understand our product codes, consider the following examples:

We also recommend that you download the latest product catalogue from: http://www.scee.edu.au/distribution/forms/

This catalogue has been revised to display the product codes in the format they are used in the webstore.

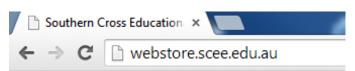
PACE and Key example	1			
	in the the c PACI to er	sh 1001 PACE. The product code is found on the back cover e bottom right corner, but as stated our codes are 6 digits so orrect product code for this PACE is 007001. If ordering this E in the Quick Order screen (explained later) you would need her 007001. Each of 5 key subjects has its own number e. English PACEs start at 007001 and continue through to 44.		
	the b zeroe numb	sh 1001 Key. The product code is found on the back cover on ottom right corner. Once again it does not include the leading as and the correct code is 007201. Just as the PACEs have a ber range, so do the keys. English Keys start at 007201 and nue through to 007342.		
4 th Edition Example				
and the concepts on the t to take the PACE Test. 4 th E the c PACE PACE 3 rd E Curre 409068		Edition Science PACE 1068. Notice that there are 6 digits and code begins with a 4. This indicates that this is a fourth edition CE. Whatever the subject, the product codes for fourth edition CEs begins with a 4. Edition Science PACE codes run from 009001 to 009144. rrently 4 th Edition Science PACE codes run from 409001 to 2068. This will change as more 4 th Edition PACEs become ailable.		
avan				
409267	4 th Eo	dition Science KEY 1067-1069.		
National PACE example				
Southern Cross		Most National PACEs are direct replacements for their US versions. Usually the product codes for national PACEs can be found at the bottom left of the back cover. They consist of a 6 digit number followed by a letter or letters. Examples:		
Product Code408012A#		408012A – Australian Social Studies 1012 408012NG – Papua New Guinea Social Studies 1012 408012Z – New Zealand Social Studies 1012		
Southern C		An example of the key for the PACE example above.		
EDUCATIONAL ENTE Product Code # 408212A C Southern Cross Educational E This Unit may not be reproduce permission from 3				
		5		

Step by Step

Accessing the SCEE Webstore

Access the Webstore with your favourite Web Browser (Firefox, Google Chrome, Safari, Internet Explorer, etc.) by entering webstore.scee.edu.au in the address bar.

Link: https://webstore.scee.edu.au




Webstore page

The Southern Cross Educational Enterprises' Webstore page



Login

At the top left hand side is the Login option. Click on it.



Your User Name and Password will be provided by Southern Cross Educational Enterprises Ltd. In most cases your email will be your username, except for schools or cases where more than one login is required.

It will take you to the area where your User Name and Password will be required.

Existing Accounts	Create a new account
User Name:	Please note: If you already have an account with SCEE (you have a customer code, e.g. SMIT1001) we need to create a login linked to that account. DO NOT create an account. Visit http://www.scee.edu.au/webstore/ to request your login details. We apologise that this may cause a delay to your using this store, but it is essential to ensure you receive the correct pricing and have access
Remember me on this computer. Forgot your password? Sign In	to your previous order history. Creating your own E-account enables you to: save time on your next order, view order status, and take advantage of a host of other extranet features. To get started, click the Create Account button, below. Create Account

Frequently Asked Questions:

Q. I have a customer code, how do I get my login details?

A. Email <u>orders@scee.edu.au</u>, include your customer code and ask for access to the webstore. Alternatively visit <u>www.scee.edu.au/webstore/</u> fill in and submit the form there.

Q. I have entered the details that you provided, but they do not work?

A. In most cases this will be a password problem. At the login screen click the link, "Forgot your password?" A screen will display requesting your username, enter your username and press "Submit" within 10 minutes you will receive an email with a new password. Attempt to login again with that password. If you continue to have trouble email web@scee.edu.au

Web order page

Menu Bar

- SCEE Logo Click here to return to the home or opening page of the webstore
- Home
 Web store page
- Web only Specials Promotional information and items on special
- Quick Order
 If you know the Product Code, you can do your order from this window
- Check out The total of the order, how much it weighs and also the Total Cost

Hello, Your Account Log Off			Cart Total: \$0.00
Southern Cross EDECATIONAL ENTERFRISES Home	Web Only Specials Quick Order	Checkout	
Browse by categories Products By Level click here Kindergarten ABC's of A.C.E. Math	My Account> Customer User Information My Profile My Subscriptions My Tickets My Registered Items My Sales Representative	Order Information Saved Lists Order History Order Approvals Account Transactions Y Previously Purchased Items	Account Information Count Information Count Addresses Count Addresses Count Addresses Count Addresses Count Addresses
English Creative Writing		Sign Out	
Social Studies Science Word Building			
Expanded Curriculum Electives Senior Electives			
Computer Resources Reading Programmes Resource Books			
DVD Curriculum Diagnostics & Testing Training Materials			
Primary Level Resources Catalogues & Order Forms Forms - Administration			

YOUR ACCOUNT

Clicking on the **Your Account** link at the top of the page will display the **My Account** screen. Please avoid using commas if changing or adding information in these screens.

User Information:

My Profile	Allows you to update the details of the logged in user. Note: This does not change the main account details. That is done under account information. Note: Make sure that you have a working email address in the E-Mail field. Order confirmations and password reset requests will be emailed to this E-Mail.
My Subscriptions	Not Currently used
My Tickets	Not Currently used
My Equipment	Not Currently used
My Registered Items	Not Currently used
My Sales Representative	Not Currently used

Order Information:

Saved Lists	
Order History	Allows you to search a history of your previous orders.
Order Approvals	
Account Transactions	A listing of your transactions with SCEE: Invoices, Credit Notes and Payments can be viewed from here.
Previously Purchased Items	A listing of all the items you have previously purchased.

Account Information:

Account Information	This screen allows you to modify information stored regarding this account such as contact details and delivery information. Note: Please keep a current email address in the email field, as this is used by our in-house system to email documents to you.
Account Addresses	 This screen allows you to edit and add both your billing addresses and delivery addresses used by our systems. Note: If you are adding or modifying an address please take note of the following: DO NOT use commas (,) in any address fields. This will cause delays in our dispatch processes. For delivery addresses within Australia, please check your post code/suburb/state with the Australia Post. Find a postcode tool. http://auspost.com.au/apps/postcode.html Enter your address in the format they recognise. Example: When you enter Mt Gravatt, it displays Mount Gravatt. If Mt Gravatt was entered, Australia Post will reject the address when we send it to their system. This causes delays in our dispatch process. DO NOT try to enter instructions like, "please leave at back door if not home". All our shipments are sent requiring a signature. They will not be left without a signature.
User List	Manage users that can access your account. This will mostly be of benefit to Schools who may need more than one person to place orders. Important: Do not add a user here who is not authorised to place orders on your behalf. You will be liable for all orders placed through this webstore.

How to Order

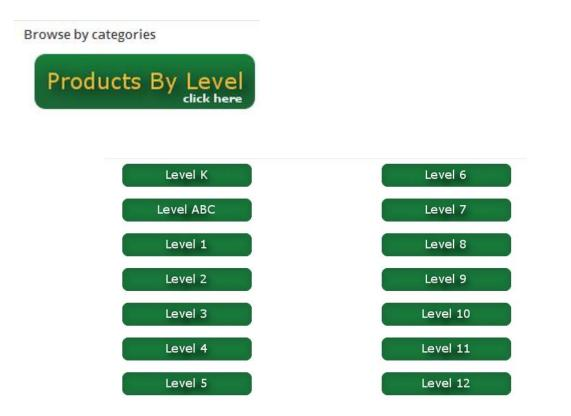
Click on Product By Level or Subjects - The Order Screen

Browse by categories	A.C.E. Math F Please Note:		layed here are sorted by	product code. 4th Edition and most national products will be towards	s the end
A Products By Level	of the list. Example:				
	Old Math cod				
Kindergarten	4th Edition co Australian Ma	ode: 406nnn ath code: 406nnnA			
ABC's of A.C.E.		Math Paces		Math DVDs	
B Math					
English	USA	Ma	th	NZ Maths	
Creative Writing		Math. Keye		DNC Matha	
		Math Keys		PNG Maths	
Social Studies					BUY
Science				1 2345678	9 10
Word Building	Image	Item No.	Item Name	Price incl. Tax Qty	
Expanded Curriculum		006001	MATH 1001	AUD5.00 0	
Electives	EZUT				
C Senior Electives	(and				
Computer Resources		006002	MATH 1002	AUD5.00 0	
Reading Programmes	State .				
Resource Books	a des	006003	MATH 1003	AUD5.00 0	
DVD Curriculum					
Diagnostics & Testing	5 1.4	006004	MATH 1004	AUD5.00 0	
Training Materials					
Primary Level Resources	MAIL				
Catalogues & Order Forms		006005	MATH 1005	AUD5.00 0	
Forms - Administration Accessories & Supplies	PLATELI				

- Order by Year Levels A
- Order by Subjects B
- Order by Electives & Snr Electives C

Products By Levels

This section is intended for Home School and Distance Education families, the products being grouped by their level and then by subject.



The PACE numbers for the levels in the core subjects:

Level	PACE Numbers	Level	PACE Numbers
K (Kindergarten or Prep)	RR01 – RR12	6	1061 - 1072
ABC	Math 1001-1003 Word Building 1001-1012	7	1073 – 1084
1	1001 – 1012	8	1085 – 1096
2	1013 – 1024	9	1097 – 1108
3	1025 – 1036	10	1109 – 1120
4	1037 – 1048	11	1121 – 1132
5	1049 – 1060	12	1133 – 1144

Levels are broken into subjects.

- Each Level has six Subjects, Resources and National Product tabs.
- The products displayed within the subject are relevant to Australian users. This mostly applies to Math and Social Studies. The National PACEs listed here are the Australian versions. If there is a button displayed for your country, please click it to view and order the National PACEs. Where they are available, these are used in place of the Australian units.
- The ABCs with Ace and Christi Reading Readiness Test is administered to students who have never been in school and to children who are considered kindergarten or first grade level. Students must score a minimum of 80 percent on the test. Children who score below 80 percent are not ready to read and should be enrolled in the *Kindergarten with Ace and Christi* program. Students who score well on the Reading Readiness Test may begin the *ABCs with Ace and Christi* program whether they are five, six or seven years of age.
- PACEs are displayed in PACE order. There will be some products that do not follow this because of limitations within the software that runs the webstore.



Click on a button to open that subject, and view just the PACEs for that level and subject.

Start Ordering

Click on the BUY button after PACEs have been selected

					BUY
Image	ltem No.	Item Name	Price incl. Tax	Q	
	408061	4th ed SOC STUD 1061	,	AUD5.00	1
S.	408062	4th ed SOC STUD 1062	,	AUD5.00	2
1	408063	4th ed SOC STUD 1063	,	AUD5.00	1
	408064	4th ed SOC STUD 1064	,	AUD5.00	0

View Cart

After selecting and inserting the number of PACEs required from either Products By Level or from the Subject menu, the BUY button can be clicked on.

This will add the products to the Cart Total.

					>>	Cart Total: \$2
/eb Oni	ly Specials	Quick Order	Checkout			(
			Image	Description	Ex	tended
×	1	C AUD5.00		408061 - 4th ed SOC STUD 1061		AUD5.0
×	2	C AUD5.00	S.	408062 - 4th ed SOC STUD 1062		AUD10.
×	1	C AUD5.00	1	408063 - 4th ed SOC STUD 1063		AUD5.
			0.434 Kilogram			
Er	nter any promo	otions or coupons:			ltem(s) Total	AUD20.00
	Add				Shipping Est. Order Total	AUD0.00 AUD20.00

For checking the products in the cart, the **Cart Total** indicates a running total and product list

Edit the Quantity of an item	Click In the Qty. field. and edit the value, click the refresh con to the right to update the row and totals.
Delete a line	Click the red x * to the left of the Item that you wish to remove

From this screen you can return to shopping by clicking on one of the **Category** Items down the left side of the screen or the **Quick Order** link on the top of the screen. If you are finished ordering click the **Go To Checkout** button.

Please note: The shipping or freight cost is not calculated at this point as it needs to have a freight type selected.

The Shipping Screen

Fill in all the required fields for the address that the products need to be shipped to and a phone number. Note: you can choose from the saved addresses on the right hand side of the screen.

Select a postage preference:

The system will only display the freight options that are applicable to your order.

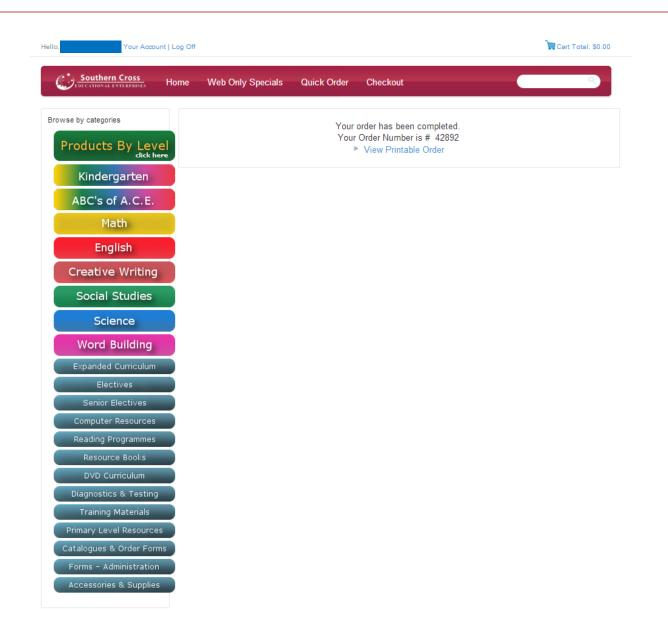
The freight types are:

Pickup	Only select this option if you are going to pick up your order from our office at Narangba, Queensland.
Post	For Australian Customers we use Australia Post. Smaller orders are sent as letters and larger orders by the eParcel service.
Express Post	Also for Australian customers if your order falls within a certain weight range it can be shipped by Express Post.
TNT	For Customers in New Zealand we ship via TNT. This or Quote should be the only options displayed.
Quote	For other regions we do not yet have freight tables in the system for your region (these are different for each country and quite complicated). This means that we will calculate the freight and send you back a quote for your order that includes the freight.

Delivery Address				Choose from your saved addresse		
Country	Australia	•			New Address	
Name			i.e. John Doe			
Street 1					\odot	
Street 2						
City				1		
State	QLD 🔻		1			
ZIP						
In Care Of			i.e. Company Name			
Address Labe	I		i.e. Work, Home			
Delive	ery Provider	Requested Ship	ping			
Delive	ery Provider	Requested Ship Date	ping			
	PRESS POST					
●EXI ●TN						
OPO						
010	KUP					
PIC						
	TE We will					
PIC QUO quote	TE We will the freight and your order.					
PIC QUO quote	the freight and	Continue	•			

Billing Ad	dress	CH	neckout 📃 🚚 Shippir	g 🗖 Billing	🖺 Review	
Country	Australia	•		New Address		
Name			i.e. John Doe	۲		
Street 1				۲		
Street 2						
City						
State ZIP	QLD V			Show Delivery Address	sses	
In Care			i.e. Company Name			
Of						
	Bill to		i.e. Work, Home			
Label						
PO#						
F0#						
Choose	a Payment N	lethod:				
		nethoù.				
CCA	•	A/CCLA) On I			Order Total:	AUD3

2 AUD5.00 408062 - 4th ed SOC STUD 1062 AU	
Requested Shipping Date Image Description 1 AUD5.00 Image 408061 - 4th ed SOC STUD 1061 AU 2 AUD5.00 Image 408062 - 4th ed SOC STUD 1062 AU 1 AUD5.00 Image 408063 - 4th ed SOC STUD 1063 AU	
1 AUD5.00 Image: Construct of the end soc stud 1061 AU 2 AUD5.00 Image: Construct of the end soc stud 1062 AU 1 AUD5.00 Image: Construct of the end soc stud 1063 AU ayments Image: Construct of the end soc stud 1063 Image: Construct of the end soc stud 1063	
2 AUD5.00 408062 - 4th ed SOC STUD 1062 AU 1 AUD5.00 408063 - 4th ed SOC STUD 1063 AU ayments	
1 AUD5.00 408063 - 4th ed SOC STUD 1063 AU	AUD5.
ayments	AUD10.
	AUD5.
Shipping AUD0.00 Tax AUD2.00 Est. Order TotalAUD22.00	0 0
CA AUD22.00	



Please take note of the Order Number, it will assist our staff should you have any enquiries about your order.

Your order has been completed. Your Order Number is # 42892 View Printable Order

After placing your order, the system will generate and send you an email. This normally takes about 10 minutes. If you do not receive an email confirming your order, please check your email address is correct by clicking the "Your Account" link and then the "My Profile" link.

Webstore Terms and Conditions